Alaska's Humanities Majors: What They Earn & What They Do



There are many ways of understanding the value of a college education in the humanities. Drawing on American Community Survey data, this profile explores humanities majors' career outcomes: what they do for work, how much they earn, and how they compare to graduates from other fields.

9,320 humanities majors reside in Alaska and work full-time.

They represent 4% of the state's full-time workers.

Earnings

Annual Earnings of College-Educated Workers (Full-Time), by Undergraduate Major



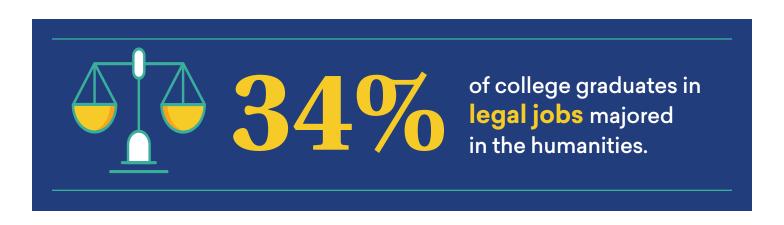
MEDIAN EARNINGS OF HUMANITIES MAJORS



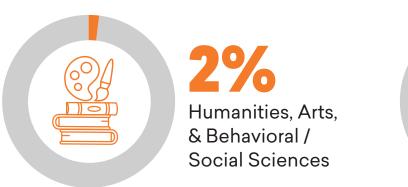


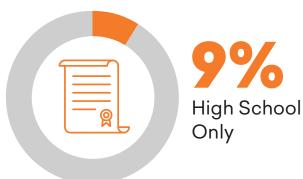
Occupations

Humanities Graduates				All College Graduates
	17%	Management	14%	
	15%	Education	13%	
	15%	Service & Sales	12%	
	10%	Business & Finance	8%	
	8%	Legal	3%	
	7%	Office & Administrative Support	10%	
	30%	Other	40%	



Unemployment by College Major





All estimates are derived from the American Community Survey 5-Year Public Use Microdata Sample (2017–2021). Unless otherwise specified, earnings estimates are for workers aged 25–59. Unemployment estimates are for those aged 22–65. Additional information (including earnings estimates by gender, race/ethnicity, and humanities discipline) and our methodology are available at:

SPONSORED BY
Mellon
Foundation



AMERICAN ACADEMY OF ARTS & SCIENCES