Maryland's Humanities Majors: What They Earn & What They Do

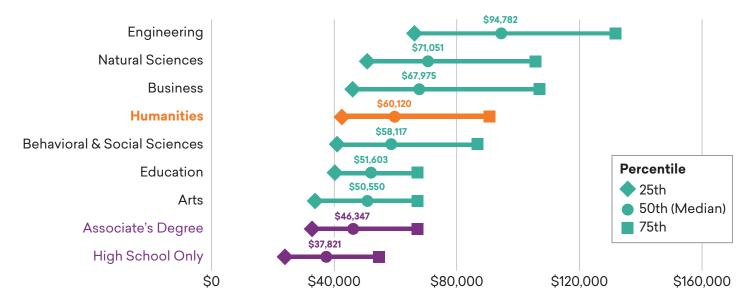
There are many ways of understanding the value of a college education in the humanities. Drawing on American Community Survey data, this profile explores humanities majors' career outcomes: what they do for work, how much they earn, and how they compare to graduates from other fields.

131,363 humanities majors reside in Maryland and work full-time.

They represent 6% of the state's full-time workers.

Earnings

Annual Earnings of College-Educated Workers (Full-Time), by Undergraduate Major



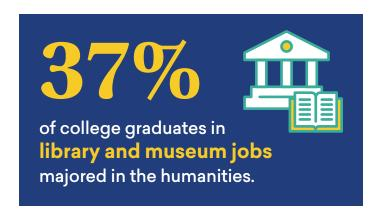
MEDIAN EARNINGS OF HUMANITIES MAJORS

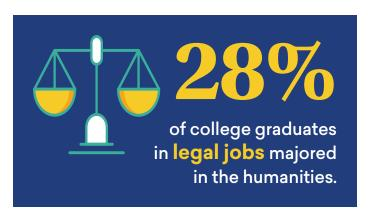




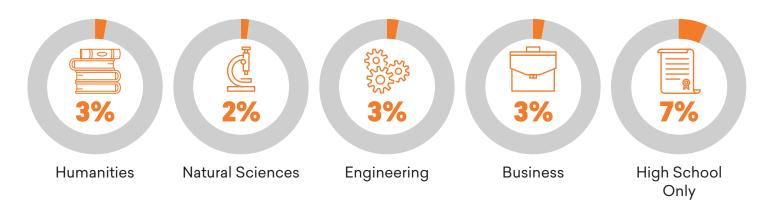
Occupations

Humanities Graduates All College Graduates 17% Education 13% 15% Management 16% 12% Service & Sales 11% **Business & Finance** 12% 13% Office & Administrative Support 8% **7%** 8% 3% Legal 6% Arts, Design, Entertainment, & Media 3% Other 21% 35%





Unemployment by College Major



All of the estimates presented here are derived from the American Community Survey 5-Year Public Use Microdata Sample (2017–2021). Unless otherwise specified, earnings and unemployment estimates are for workers aged 25–59.

Additional information (including earnings estimates by gender, race/ethnicity, and humanities discipline) and our methodology are available at:



