# New York's Humanities Majors: What They Earn & What They Do

There are many ways of understanding the value of a college education in the humanities. Drawing on American Community Survey data, this profile explores humanities majors' career outcomes: what they do for work, how much they earn, and how they compare to graduates from other fields.

**473,728** humanities majors reside in New York and work full-time.

They represent 7% of the state's full-time workers.

### **Earnings**

Annual Earnings of College-Educated Workers (Full-Time), by Undergraduate Major



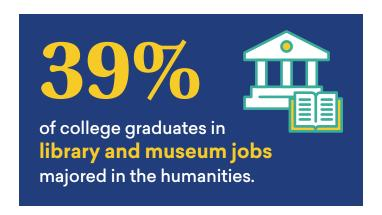
#### MEDIAN EARNINGS OF HUMANITIES MAJORS

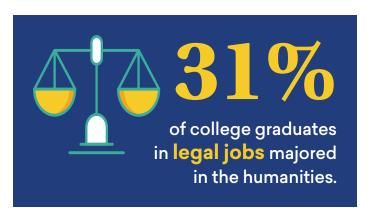




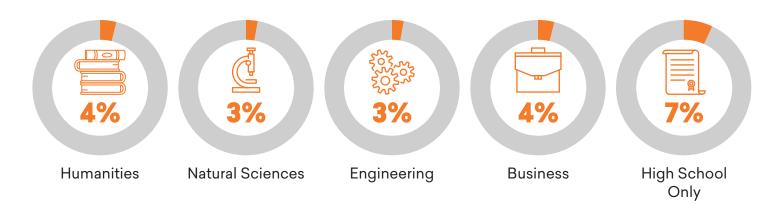
### **Occupations**

#### **Humanities Graduates** All College Graduates 17% Education 15% 15% Service & Sales 15% 14% Management 14% 10% Business & Finance 11% 9% Office & Administrative Support 8% 9% 5% Arts, Design, Entertainment, & Media **7%** 4% Legal 19% Other 28%





## **Unemployment by College Major**



All of the estimates presented here are derived from the American Community Survey 5-Year Public Use Microdata Sample (2017–2021). Unless otherwise specified, earnings and unemployment estimates are for workers aged 25–59.

Additional information (including earnings estimates by gender, race/ethnicity, and humanities discipline) and our methodology are available at:



