# Oklahoma's Humanities Majors: What They Earn & What They Do



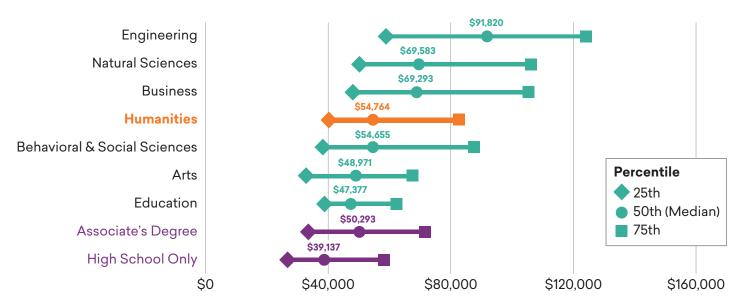
There are many ways of understanding the value of a college education in the humanities. Drawing on American Community Survey data, this profile explores humanities majors' career outcomes: what they do for work, how much they earn, and how they compare to graduates from other fields.

31,738 humanities majors reside in Oklahoma and work full-time.

They represent 2% of the state's full-time workers.

#### **Earnings**

Annual Earnings of College-Educated Workers (Full-Time), by Undergraduate Major



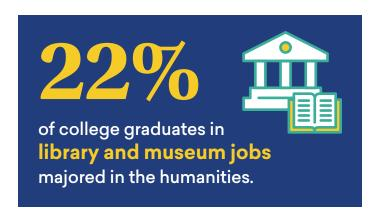
#### **MEDIAN EARNINGS OF HUMANITIES MAJORS**

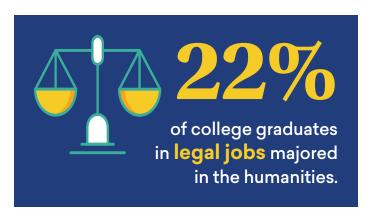




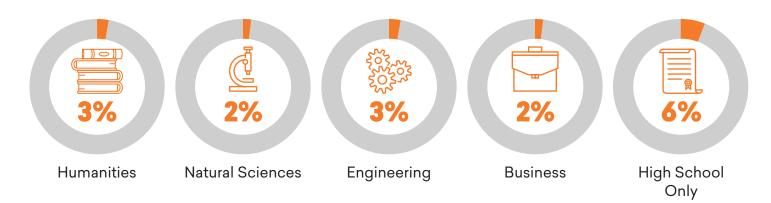
### **Occupations**

#### **Humanities Graduates** All College Graduates 19% Education 17% 15% Service & Sales 13% 14% Management 14% 11% Office & Administrative Support 8% 7% 10% **Business & Finance 7**% 3% Legal 4% Arts, Design, Entertainment, & Media 2% 24% Other 33%





## **Unemployment by College Major**



All of the estimates presented here are derived from the American Community Survey 5-Year Public Use Microdata Sample (2017–2021). Unless otherwise specified, earnings and unemployment estimates are for workers aged 25–59.

Additional information (including earnings estimates by gender, race/ethnicity, and humanities discipline) and our methodology are available at:



